

WELCOME



23 x one and two bed shared ownership duplexes and apartments

WANDER AROUND













An exciting regeneration development, Copper Corner, built on the site of the historic police station in green and hilly Sydenham, is one of south-east London's most arresting developments. This stylish collection of 13 x one bedroom apartments, 7 x two bedroom apartments and 3 x two bedroom duplexes is designed with you in mind. Each offers a private balcony or patio and all have access to a landscaped garden.

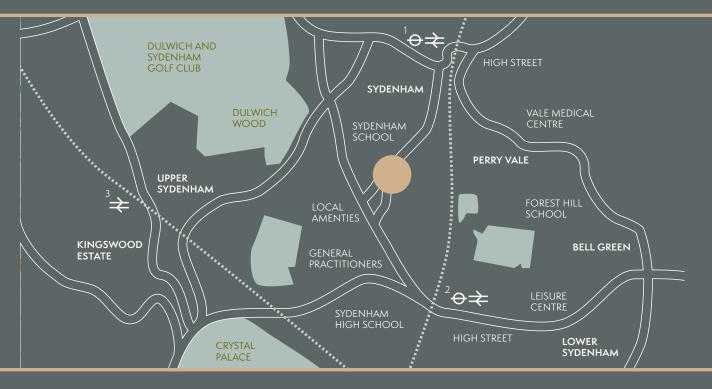
In this thriving Zone 3 location, community counts and the commute into central London is quick. Sydenham ticks every box on your wish list. Great location. Super shopping. Handy supermarkets. Fabulous restaurants and coffee shops. Brilliant pubs and bars. Leafy parks. Active gyms and sports centres. Lively arts scene. Good schools (outstanding secondaries) and children's attractions. Make Copper Corner your new home, and become part of one of London's most welcoming neighbourhoods.











HOTSPOTS

Urban and suburban, with the best of both worlds, Sydenham is perfect for singles, couples and families. Pop to the pub – it's a minute's walk. Head up the hill to the eclectic, independent shops. Tuck into fish and chips, sushi, Nando's, sourdough pizza or whatever else tickles your tastebuds. Listen to some vinyl with your coffee at Sugahill Cafe. Take an art class at The Anna Lovely Gallery. Have a laugh at The Poodle Club.

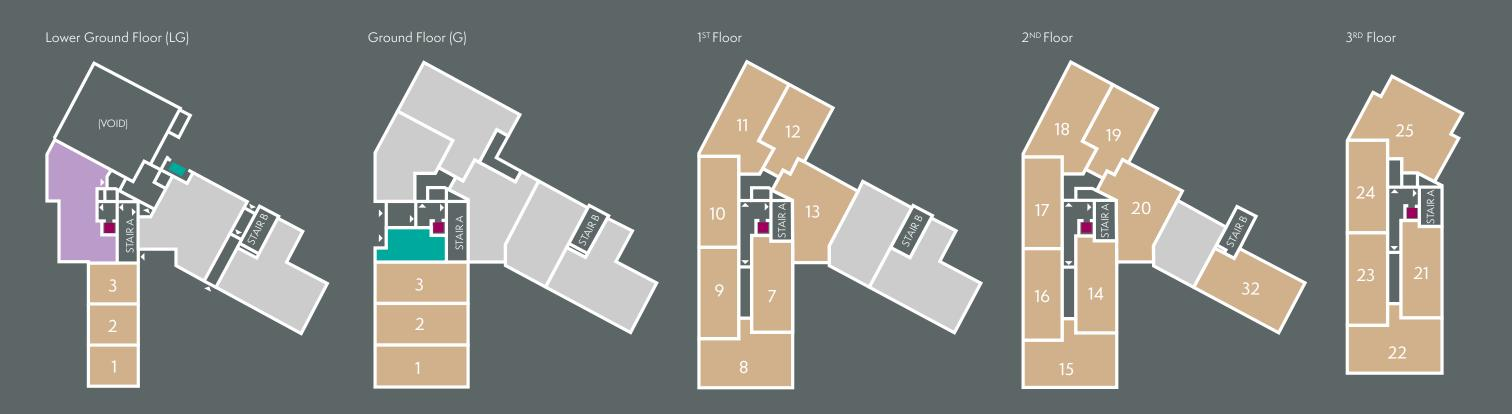
Other high spots include Ignition Brewery and the local brewery Taproom. Celebrate the story of Sydenham at the wall mosaics. Join in the community gardening in Mayow Park – or head to Crystal Palace Park, with its acres of green space, great views, children's farm and National Sports Centre.

Take a stroll from 179 Dartmouth Road, SE26:	The Bricklayers Arms (local pub): 1 min	Sydenham School (girls' academic): 2 mins	Tesco Express (local market): 3 mins	Sydenham Train Station 12 mins
Travel from Sydenham Train Station:	Crystal Palace Train Station: 11 mins	West Croydon Train Station: 17 mins	Canada Water Train Station: 20 mins	Whitechapel Train Station: 27 mins
Take a pedal from 179 Dartmouth Road, SE26:	Forest Hill Train Station: 3 mins	Sydenham's local High Street 4 mins	The Bridge Leisure Centre 10 mins	Crystal Palace Park 11 mins

The times are only approximate. You can find out more about the travelling times from Transport for London (tfl.gov.uk) and Google map (google.co.uk/maps/).



TAKE YOUR PICK



Shared ownership units

Bike storage

Communal entrances

Unit 32 is only accessed by 'Stair B'. The rest of the units are accessed by a lift or 'Stair A'.

1 BED APARTMENTS

















Affordable rented units



Bin storage



2 BED APARTMENTS 8 11 13 15 18 20 22 32

2 BED DUPLEX APARTMENTS 1



PLOT 1, 2 & 3

TYPE: **DUPLEX APARTMENT**

TOTAL: **84M**²

KITCHEN: **2.80 X 2.40M**

OPEN PLAN: **6.20 X 4.00M**

BEDROOM 1: **5.60 X 2.80M**

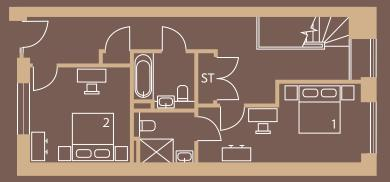
BEDROOM 2: **3.60 X 3.40M**

BATHROOM: **2.00 X 2.00M**

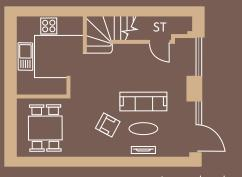
EN-SUITE: **2.00 X 1.60M**

- 3RD FLOOR
- 2ND FLOOR
- 1ST FLOOR
- G FLOOR: 1, 2 & 3
- LG FLOOR: **1, 2 & 3**





Upper level



Lower level

All tioor layouts may be subject to change. The dimensions given on the plans are subject to minor variations, intended for guidance only and are not intended to record and are not intended to record and are not intended to be used for carpet sizes, appliance sizes or items of furniture. Please check with the Sales & Marketing team.

PLOT 7, 14 & 21 -

TYPE: **APARTMENT**

TOTAL: **50.8M**²

OPEN PLAN: **6.40 X 4.80M**

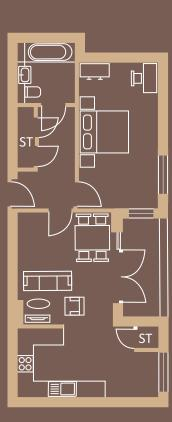
BEDROOM 1: **5.00 X 2.80M**

BATHROOM: **2.00 X 2.00M**

BALCONY: **3.20 X 1.20M**

- 3RD FLOOR: **21**
- 2ND FLOOR: **14**
- 1ST FLOOR: **7**
- G FLOOR
- LG FLOOR





All floor layouts may be subject to change. The dimensions given on the plans are subject to minor variations, intended for guidance only and are not intended to be used for carpet sizes, appliance sizes or items of furniture. Please check with the Sales & Marketing team.

PLOTS, 15 & 22

TYPE: **APARTMENT**

TOTAL: **71.5M**²

OPEN PLAN: **7.00 X 5.00M**

BEDROOM 1: **4.40 X 3.00M**

BEDROOM 2: **4.40 X 3.00M**

BATHROOM: **2.00 X 2.00M**

BALCONY: **3.80 X 1.40M**

- 3RD FLOOR: **22**
- 2ND FLOOR: **15**
- 1ST FLOOR: **8**
- G FLOOR
- LG FLOOR





All floor layouts may be subject to change. The dimensions given on the plans are subject to minor variations, intended for guidance only and are not intended to be used for carpet sizes, appliance sizes or items of furniture. Please check with the Sales & Marketing team.

PLOT 9, 10, 16, 17, 23 & 24 -

TYPE: **APARTMENT**

TOTAL: **50.1M**²

OPEN PLAN: **6.60 X 4.80M**

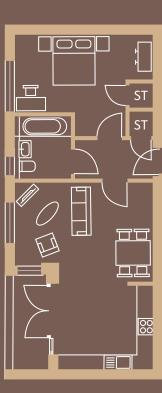
BEDROOM 1: **4.80 X 3.60M**

BATHROOM: **2.00 X 2.00M**

BALCONY: **3.20 X 1.20M**

- 3RD FLOOR: **23 & 24**
- 2ND FLOOR: **16 & 17**
- 1ST FLOOR: **9 & 10**
- G FLOOR
- LG FLOOR





All floor layouts may be subject to change. The dimensions given on the plans are subject to minor variations, intended for guidance only and are not intended to be used for carpet sizes, appliance sizes or items of furniture. Please check with the Sales & Marketing team.

PLOT 11 & 18

TYPE: **APARTMENT**

TOTAL: **71.8M**²

OPEN PLAN: **6.60 X 5.80M**

BEDROOM 1: **4.60 X 4.00M**

BEDROOM 2: **4.60 X 2.60M**

BATHROOM: **2.00 X 2.00M**

BALCONY: **3.20 X 1.80M**

- 3RD FLOOR
- 2ND FLOOR: **18**
- 1ST FLOOR: **11**
- G FLOOR
- LG FLOOR





All floor layouts may be subject to change. The dimensions given on the plans are subject to minor variations, intended for guidance only and are not intended to be used for carpet sizes, appliance sizes or items of furniture. Please check with the Sales & Marketing team.

PLOT 12 & 19 -

TYPE: **APARTMENT**

TOTAL: **51.5M**²

OPEN PLAN: **6.60 X 4.20M**

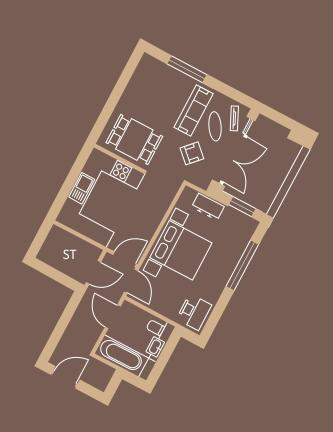
BEDROOM 1: **4.40 X 2.80M**

BATHROOM: **2.00 X 2.00M**

BALCONY: **2.80 X 1.80M**

- 3RD FLOOR
- 2ND FLOOR: **19**
- 1ST FLOOR: **12**
- G FLOOR
- LG FLOOR





All floor layouts may be subject to change. The dimensions given on the plans are subject to minor variations, intended for guidance only and are not intended to be used for carpet sizes, appliance sizes or items of furniture. Please check with the Sales & Marketing team.

PLOT 13 & 20

TYPE: **APARTMENT**

TOTAL: **73.1M**²

OPEN PLAN: **6.00 X 4.60M**

BEDROOM 1: **4.40 X 2.80M**

BEDROOM 2: **3.40 X 3.20M**

BATHROOM: **2.00 X 2.00M**

BALCONY: **4.20 X 1.40M**

- 3RD FLOOR
- 2ND FLOOR: **20**
- 1ST FLOOR: **13**
- G FLOOR
- LG FLOOR





All floor layouts may be subject to change. The dimensions given on the plans are subject to minor variations, intended for guidance only and are not ntended to be used for carpet sizes, appliance sizes or items of furniture. Please check with the Sales & Marketing team.



All floor layouts may be subject to change. The dimensions given on the plans are subject to minor variations, intended for guidance only and are not intended to be used for carpet sizes, appliance sizes or items of furniture. Please check with the Sales & Marketing team.

PLOT32



All floor layouts may be subject to change. The dimensions given on the plans are subject to minor variations, intended for guidance only and are no intended to be used for carpet sizes, appliance sizes or items of furniture. Please check with the Sales & Marketing team.



DESIGN FEATURES

Contemporary and comfortable, your new Copper Corner shared ownership apartment combines a sleek exterior with stylish interior design and the highest standard of building techniques and materials. Quality is the hallmark of this crisp, modern development.

Every home offers open-plan living and comes with a private balcony or patio. All enjoy access to the thoughtfully designed courtyard and children's play area. The majority of units can be accessed by a lift, and the cycle storage makes getting out and about a breeze. All created in the style you love, in the location you want.

SPECIFICATIONS

INTERNAL FEATURES

- » Walls painted white throughout
- » Wood effect flooring to hallway, living, dinning and kitchen
- » Carpet to bedrooms
- » Gas fired combination boiler
- » Radiators with thermostatic controls
- » Double glazed windows throughout
- » Balconies to all plots
- » Mains operated smoke detectors/heat detectors/ carbon monoxide detectors
- » BT points to the living room and master bedroom. Only one live socket to each apartment extensions maybe required if necessary and independent contract required per unit
- » LED downlighters to kitchen
- » Video door entry system
- » TV point in living area and main bedroom
- » Wiring for Virgin Media (independent satellite contract required per unit)

EXTERNAL FEATURES TO APARTMENTS

- » Lockable cycle store
- » Communal bin store
- » Communal play area

KITCHEN

- » Howdens Greenwich Gloss kitchen units in Pebble
- » Natural Stone Grey laminate worktops with matching upstands
- » Electric hob with stainless steel cooker hood
- » Integrated electric fan oven
- » Stainless steel 1.5 bowl sink/drainer and chrome mixer tap
- » Integrated fridge/freezer
- » Integrated washer/dryer
- » Integrated dishwasher (some plots are fitted with a slimline dishwasher)


BATHROOMS AND EN-SUITE

- » Fully fitted white Ideal Standard sanitary ware with chrome mixer
- » Thermostatic controlled shower mixer
- » Glass shower screen
- » Heated chrome towel rail

ADDITIONAL INFO

» 12 year LABC warranty























ELIGIBILITY

Priority will be given to applicants who live or work in the London Borough of Lewisham. Income threshold apply, speak to the Sales and Marketing Team to find out more.

DISCLAIMER

The particulars within this document are for illustrative purposes and should be treated as guidance only. They cannot be relied upon as accurately describing any of the specified matters prescribed by any Order made under The Consumer Protection from Unfair Trading Regulations 2008. Nor do they constitute a contract, part of a contract, or warranty. A mortgage may be required. Service charges, rent and other costs may apply. Your home is at risk of repossession if you do not keep up repayments on a loan secured against it.

CONTACT US

Email: sales@pahousing.co.uk

Website: sales.pahousing.co.uk/coppercorner

Phone: 01932 559 809

ABOUT US

PA Housing is an award winning provider of affordable, quality homes, but our business is about more than property – it's about people. We put our customers at the centre of everything we do and offer first class services.

Our business is built around decades of experience in the housing sector across the Midlands, London, Home Counties and South East. We hold almost 23,000 homes and employ 600 plus staff to provide best service to our customers.



