

YOUR PASSAGE TO LUXURIOUS HOMES IN MOLESEY

Indulge in the essence of Molesey's charm with our exclusive collection of 16 x one and two-bed stylish Shared Ownership apartments.

Charming little town



DISCOVER

Mole Place is just a short stroll from Walton Road with immediate access to bus routes and everyday amenities. Tesco Superstore is approximately 5 minutes away by car and it's just a short walk to Molesey Hurst recreation ground where you can enjoy the pay and play tennis courts or take a dip in the open-air pool.

In summer, it's a short cycle to the annual riverside carnival in Hurst Park or take a ferry over to Hampton for a drink at The Mute Swan, one of the many attractive pubs and eateries along the banks of the Thames.

Try sailing, paddle-boarding or kayaking at nearby Queen Mary or Island Barn Reservoirs, or enjoy the ski slope and golf at Sandown Sports & Ski, under 15 minutes away by car.

Neighbourhood living

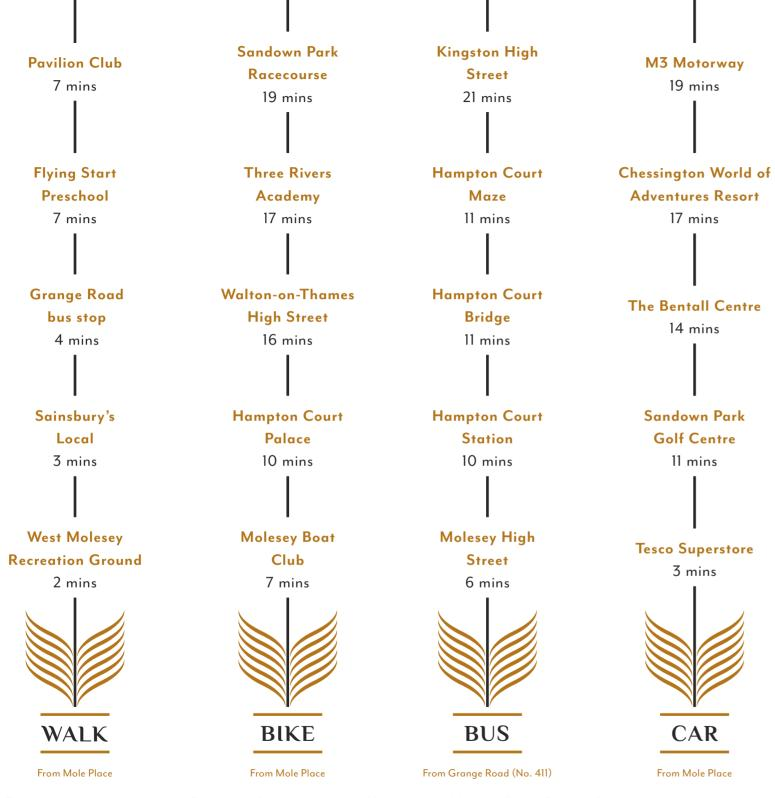
LOCAL POINTS OF INTEREST

Hampton Court Station is a short bike ride away, where nearby Bridge Road offers a fine selection of shops, bars and restaurants. Bushy Park and the iconic Hampton Court Palace and gardens are a must: visit the world-famous flower show, take a dip in Hampton Open Air Pool, drink and dine at La Fiamma or The Pheasantry or picnic in the 1000-acre Bushy Park, famous for its deer, wildfowl and endless walking and cycling trails.

Enjoy a shopping spree at the Bentall Centre in bustling Kingston-on-Thames, a short bus ride away. With its historic marketplace, thriving arts scene and highly-rated hospitality spots, there's always something new to discover.

Adventure awaits within





The journey times are only approximate. The timeline information were collected from google.co.uk/map and tfl.co.uk. For more information, please visit the websites.

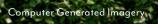


MODERN LIVING CREATIONS

Molesey Crest is an impressive development, designed to meet the needs of modern city living yet nestled in a quiet cul-de-sac setting in the heart of the community – these stylish apartments are now within reach.

Each apartment has a welcoming open-plan kitchen/dining/living room with wooden flooring, a contemporary bathroom and a sleek, well-planned kitchen with a full suite of integrated appliances. Further benefits include hallway storage, SkyQ, video-phone entry system, lockable cycle storge, shared green spaces and the luxury of an allocated on-site parking space for each apartment.

Hidden gem



12

13

KEY POINTS



Shared Ownership homes



Shared Ownership homes' entraces



Affordable Rented homes



Affordable Rented homes' entrances



Communal entrances



Private homes



Bike storage



Staircases



Bin refuses



Substation

Not drawn to scale. Parking spaces are allocated and charging points are allocated to the selected plots. Consult with the Sales & Marketing Team.




MAP POINTS

- River Thames
- Walton Road
- Hampton Court
- 3 Hurst Meadows
- Hampton Court Station
- Hurst Road
- Hampton Court

Information shown on the map has been compiled from numerous sources. It may not be accurate and should not be relied upon.

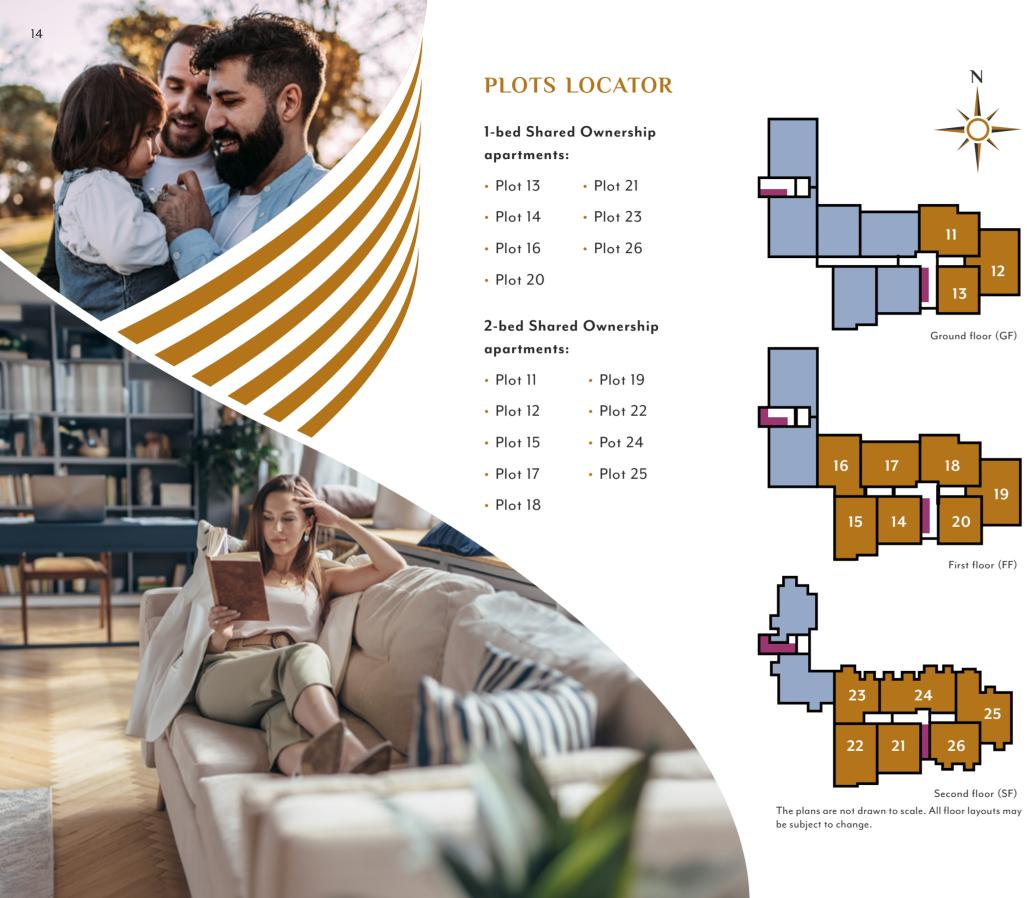


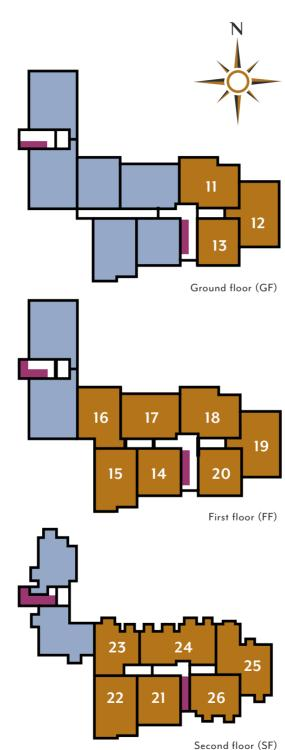
WEST MOLESEY

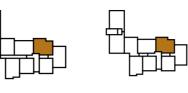


HAMTPON

THAMES DITTON



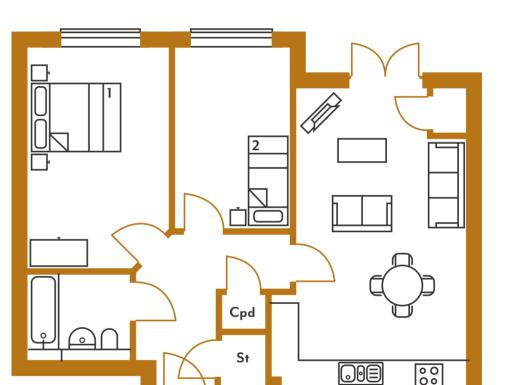








FF: Plot 18



Type: I

Total: 67m²

Kitchen/Living: 24.6 m²

Bedroom 1: 15.2m²

Bedroom 2: 10.4m²

Bathroom: 3.8 m²

GF: Plot 12

FF: Plot 19

Total: 65.9m²

Type: J

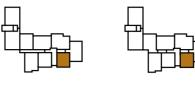




Bedroom 2: 9.5m²



Bathroom: 3.8m²

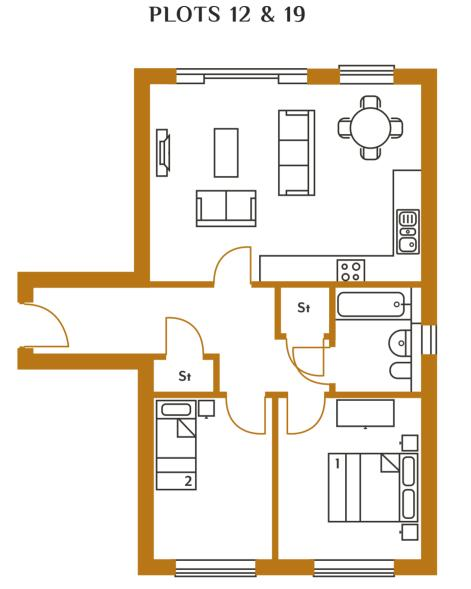


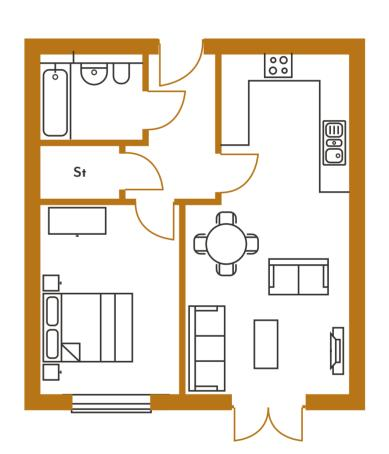






17





The plans are not drawn to scale. All floor layouts may be subject to change. The dimensions given on the plans are subject to minor variations, intended for guidance only and are not intended to be used for carpet sizes, appliance sizes or items of furniture. Please check with our Sales & Marketing Team.

Bedroom 1: 11.2m²

Kitchen/Living: 26.2m²

Type: K Total: 50.8m² Kitchen/Living: 24.2 m² Bedroom: 13.1m² Bathroom: 3.8m²



FF: Plot 14



PLOT 14



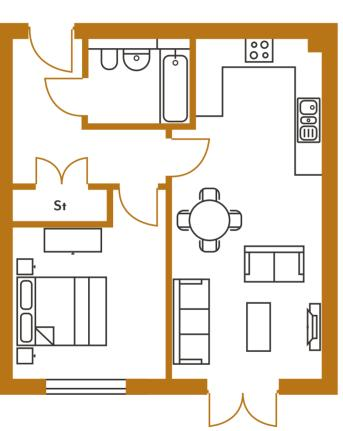


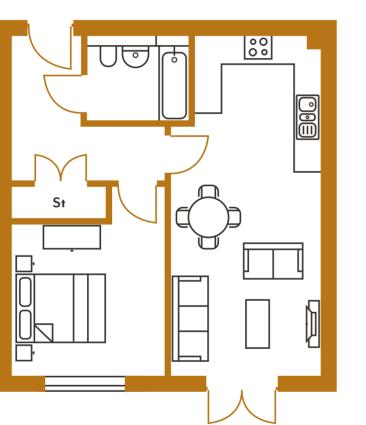
FF: Plot 15

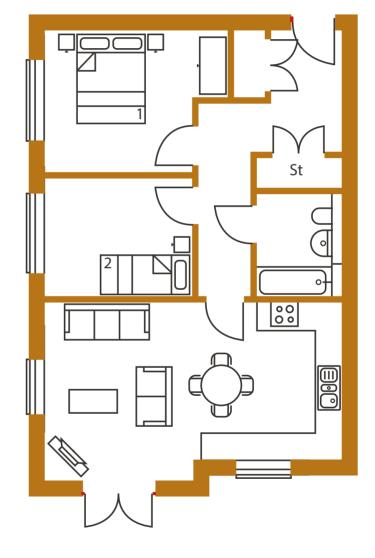


PLOT 15



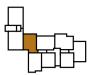






Total: 50.7m² Kitchen/Living: 23.7m² Bedroom: 12.4 m² Total: 63.3m² Type: E Bathroom: 3.8m² Kitchen/Living: 24.4m² **Bedroom 1:** 11.5m² Bedroom 2: 8.7m² Bathroom: 3.8m² Type: F

The plans are not drawn to scale. All floor layouts may be subject to change. The dimensions given on the plans are subject to minor variations, intended for guidance only and are not intended to be used for carpet sizes, appliance sizes or items of furniture. Please check with our Sales & Marketing Team.



FF: Plot 16



PLOT 16



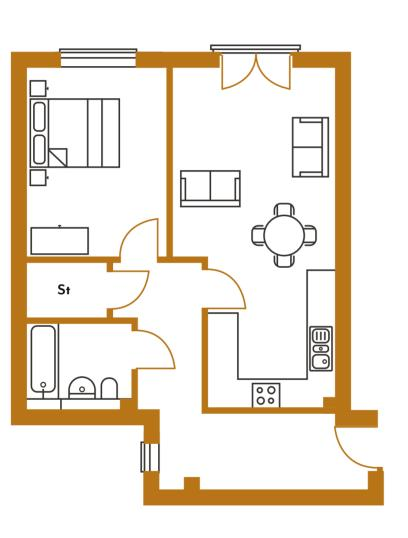


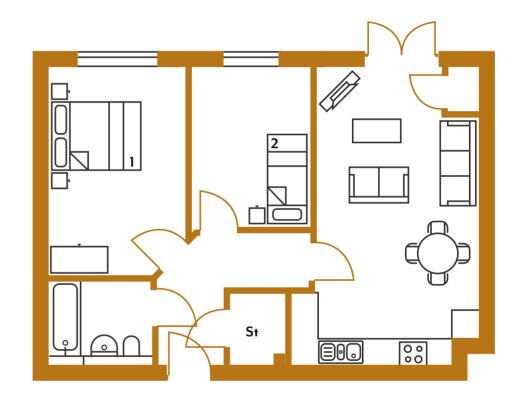
FF: Plot 17



PLOT 17







Type: L Total: 58.9m² Kitchen/Living: 24.3m² Bedroom: 13m² Bathroom: 3.8 ²

The plans are not drawn to scale. All floor layouts may be subject to change. The dimensions given on the plans are subject to minor variations, intended for guidance only and are not intended to be used for carpet sizes, appliance sizes or items of furniture. Please check with our Sales & Marketing Team.

Type: H Total: 61.8m²

Kitchen/Living: 23.2m²

Bedroom 1: 13.6m²

1· 13 6m² Bedro

Bedroom 2: 9.5m²

Bathroom: 3.8m²







PLOT 21





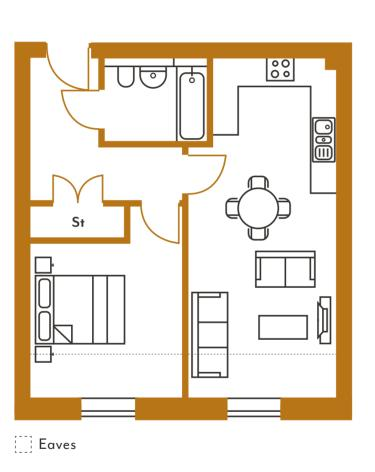
SF: Plot 22



PLOT 22

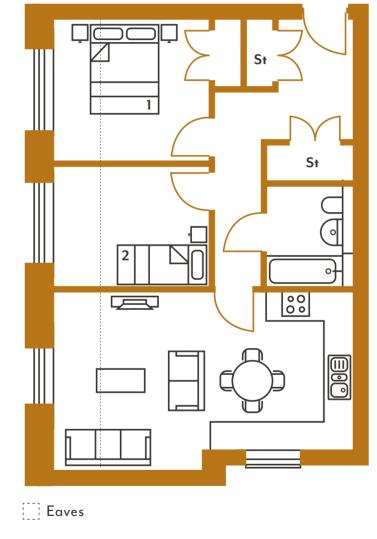


23



Type: M Total: 50.7m² Kitchen/Living: 23.7m² Bedroom: 12.5m² Bathroom: 3.8m²

The plans are not drawn to scale. All floor layouts may be subject to change. The dimensions given on the plans are subject to minor variations, intended for guidance only and are not intended to be used for carpet sizes, appliance sizes or items of furniture. Please check with our Sales & Marketing Team.



Type: N Total: 63.6m² Kitchen/Living: 24.3m² Bedroom 1: 10.6m² Bedroom 2: 9.2 m² Bathroom: 3.8 m²



SF: Plot 23



PLOT 23

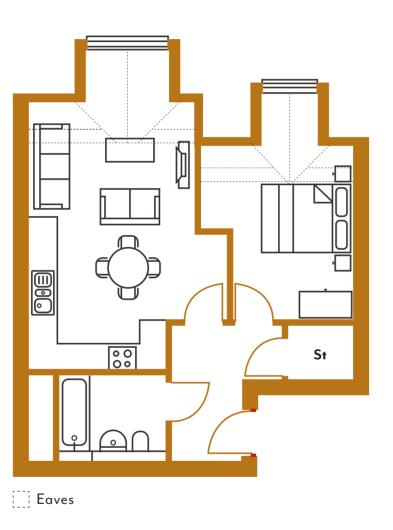


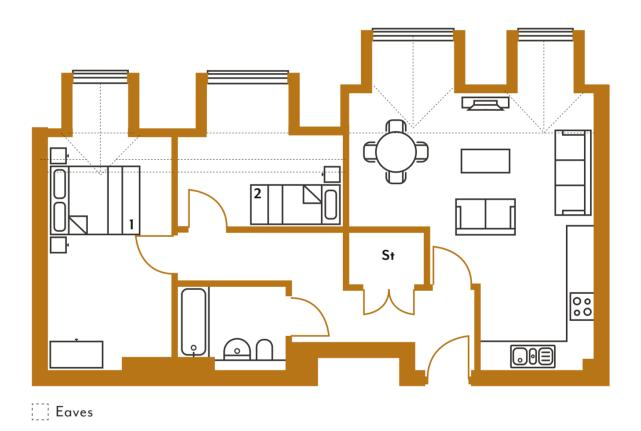
SF: Plot 24



PLOT 24







Type: O Total: 52.3m² Kitchen/Living: 24.2m² Bedroom: 13.4m² Bathroom: 3.9m²

The plans are not drawn to scale. All floor layouts may be subject to change. The dimensions given on the plans are subject to minor variations, intended for guidance only and are not intended to be used for carpet sizes, appliance sizes or items of furniture. Please check with our Sales & Marketing Team.

Type: P Total: 72.3m² Kitchen/Living: 28.9m² Bedroom 1: 15.4m² Bedroom: 9.5m² Bathroom: 4.0m²







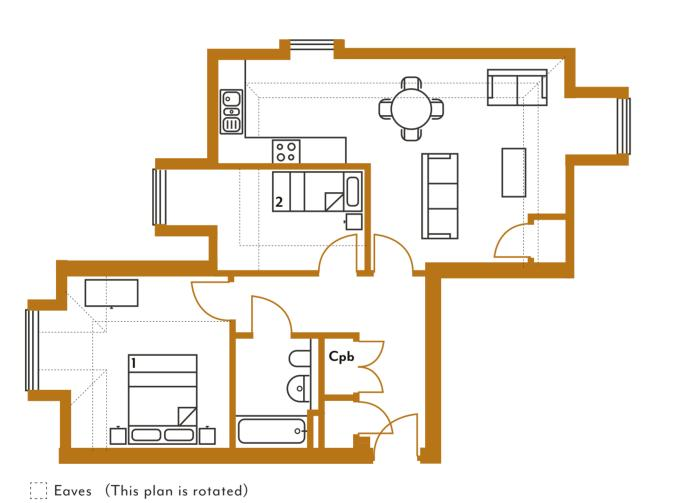


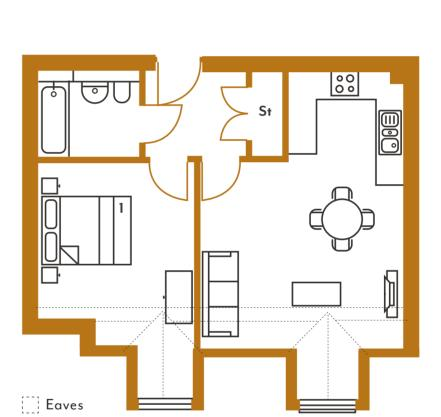
SF: Plot 26





PLOT 25





Type: Q

Total: 68.6m²

Kitchen/Living: 28.6m²

Bedroom 1: 14.2m²

Bedroom 2: 8.9 m²

Bathroom: 4.0m²

Type: R

Total: 51.7m²

Kitchen/Living: 24.9m²

Bedroom: 15.5m²

Bathroom: 3.7m²

The plans are not drawn to scale. All floor layouts may be subject to change. The dimensions given on the plans are subject to minor variations, intended for guidance only and are not intended to be used for carpet sizes, appliance sizes or items of furniture. Please check with our Sales & Marketing Team.

35

ABOUT US

PA Housing is an award winning provider of affordable, quality homes, but our business is about more than property – it's about people. We put our customers at the centre of everything we do and offer first class services. Our business is built around decades of experience in the housing sector across the Midlands, London, Home Counties and South East. We hold almost 23,000 homes and employ 600 plus staff to provide best service to our customers.

ELIGIBILITY:

Terms and conditions apply. You may be eligible for this property if:

- You have a gross household income of no more than £80,000 per annum.
- You are unable to purchase a suitable home to meet your housing needs on the open market.
- You do not already own a home or you will have sold your current home before you purchase or rent.

CONTACT US:

01932 559 809 moleseycrest@pahousing.co.uk sales.pahousing.co.uk/moleseycrest



DISCLAIMER:

The particulars within this document are for illustrative purposes and should be treated as guidance only. They cannot be relied upon as accurately describing any of the specified matters prescribed by any Order made under The Consumer Protection from Unfair Trading Regulations 2008. Nor do they constitute a contract, part of a contract, or warranty. A mortgage may be required. Service charges, rent and other costs may apply. Your home is at risk of repossession if you do not keep up repayments on a loan secured against it.

